

# 9600

# Ultra-miniature Space and Military OCXO Series



#### **Key Features**

- Output Frequency: 4 MHz 60 MHz
- Warm-Up Time: <5 minutes from 25°C
- Fast Warm-Up Option Available
- Low Power Consumption: <1.3W @ 25°C (In Vacuum)
- Compact Sizes Typical: 1.33" x 1.33" x 1.33"
- Frequency Aging: 5 MHz: <5.0E-11/day 10 MHz: <3.0E-10/day</li>
- Frequency Change vs. Temperature: ±4.0E-9 (-40°C to +65°C)
- Low g-sensitivity Option Available

#### **Options**

Available options for this product include:

- Output frequency (4 MHz to 60 MHz available)
- Output format (Sine wave, TTL, or LVDS)
- Panel-mount or PCB-mount package style
- Component screening to space (grade 1) requirements
- Fast warm-up time: ≤5 minutes to within 2.0E-8 of final frequency from -40°C (+25°C is standard). Warm-up power increases to approx. 14 W.
- Low acceleration sensitivity of ≤2.0E- 10 at 10 MHz
- Crystal radiation preconditioning

Contact Microsemi® to configure a 9600-series oscillator that will meet your specific needs.

Microsemi's 9600 is an ultra-miniature ovenized crystal oscillator designed to provide a high stability output for a wide variety of military and space applications.

The use of hybrid circuity allows for the greatest possible reduction in size without compromises in performance or reliability.

Assembly is performed by skilled operators certified to NASA approved workmanship standards. Hybrid circuits are produced at facilities qualified to MIL-PRF-38534C. All discrete components are manufactured and tested standard to grade 2 or optionally to grade 1 requirements per MIL-STD-975.

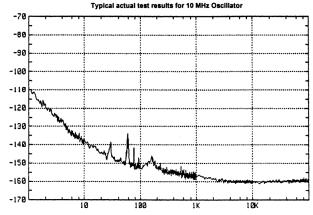
The rugged 9600 features a SC-cut quartz resonator and sustaining electronics that are controlled at a precise temperature to achieve temperature-insensitive performance, and excellent short term stability, phase noise, and aging

characteristics. This allows it to meet the challenges of many military and space specifications for time and frequency, even under the most adverse environmental conditions.

Backed by an extensive oscillator legacy, the 9600 series can be customized in output frequency, warm-up time, g-sensitivity, and other characteristics, making it useful for applications such as:

- Radio navigation
- Radar warning receivers
- Satellite transmission
- Satellite tracking and guidance

This rugged, compact crystal oscillator is especially advantageous when utilized in mobile transportable and portable applications where fast warm-up, low power consumption and small size are required.



Typical phase noise test results for the 10MHz oscillator

# **9600 SPECIFICATIONS**

ELECTRICAL SPECIFICATIONS			
<ul> <li>Standard Output Frequency</li> </ul>	5 MHz	10 MHz	
<ul> <li>Initial Accuracy</li> </ul>	±5.0E-8	±5.0E-8	
Format	Sine wave	Sine wave	
	(TTL or LVDS optional)	(TTL or LVDS optional)	
<ul> <li>Amplitude</li> </ul>	7.0 dBm ±1 dB	7.0 dBm ±1 dB	
<ul> <li>Harmonic distortion</li> </ul>	<-30 dBc	<-30 dBc	
<ul> <li>Non-harmonic distortion</li> </ul>	<-90 dBc	<-90 dBc	
<ul> <li>Load impedance</li> </ul>	50 Ω	50 Ω	
<ul> <li>VSWR</li> </ul>	1.5:1	1.5:1	
PERFORMANCE PARAMETER	RS		
<ul> <li>Short-term stability</li> </ul>			
1 second (Allan deviation):	<2.0E-12	<5.0E-12	
10 second (Allan deviation):	<2.0E-12	<5.0E-12	
100 second (Allan deviation):	<5.0E-12	<1.0E-11	
<ul> <li>SSB phase noise (static)</li> </ul>			
1 Hz	-112 dBc	-100 dBc	
10 Hz	-140 dBc	-125 dBc	
100 Hz	-150 dBc	-145 dBc	
1 kHz	-157 dBc	-150 dBc	
10 kHz	-160 dBc	-155 dBc	
100 kHz	-160 dBc	-155 dBc	
<ul> <li>Aging</li> </ul>			
Per day:	<5.0E-11	<3.0E-10	
Per year:	<1.5E-8	<4.0E-8	
10 years:	<2.0E-7	<1.0E-6	
<ul> <li>Frequency Retrace</li> </ul>			
(after up to 24 hrs.off			

Low g. option, total gamma N/A • Frequency change vs. Temperature

and 1 hour on at 25° C):

• Acceleration sensitivity Per g. total gamma

> -40° C to +65° C: ±4.0E-9 Warm-up time from +25° C <5 minutes to within

2.0E-8 of final frequency

±1.0E-8

≤1.5E-9

≤2.0E-10

• Input Voltage

12 to 15 Vdc Range: Sensitivity: <5.0E-10 for  $\pm5\%$  voltage change

±1.0E-8

≤3.0E-9

· Steady-state power consumption

at 25° C: <1.3 W in vacuum • Warm-up power consumption: 4 to 8 W

• Electronic Frequency Control

(EFC) Range ±4.0E-7 minimum EFC Input 0 to 5 Vdc, (+) sensing **EFC** Linearity 10% typical

• Load change sensitivity:  $\pm 1.0E-9$  for  $\pm 5\%$  load change

## **ENVIRONMENTAL & PHYSICAL SPECIFICATIONS**

• Operating Temperature: -40° C to +65° C -55° C to +100° C • Storage temperature:

• Random vibration

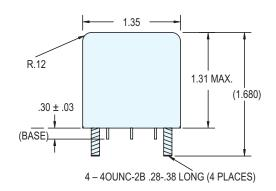
Operating (endurance): 35 g rms Pyrotechnic shock: 3000 q

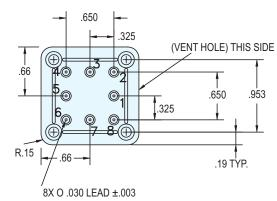
• Radiation Performance:

100 kRad (Si) Total Dose: ELDRS: Compliant SEL: Compliant Neutron Fluence: Contact Factory Prompt Dose Rate: Contact Factory EMI/EMC Performance: Contact Factory EEE Parts Screening Level NASA Grade 2 equivalent MTBF >6,000,000 hours Reliability specification: MIL-HDBK-217F 0.10 kg • Weight:

#### **9600 OUTLINE DRAWING**

#### **PCB-MOUNT PACKAGE STYLE**





### **CONNECTION DESCRIPTIONS**

## **PCB-MOUNT PACKAGE STYLE**

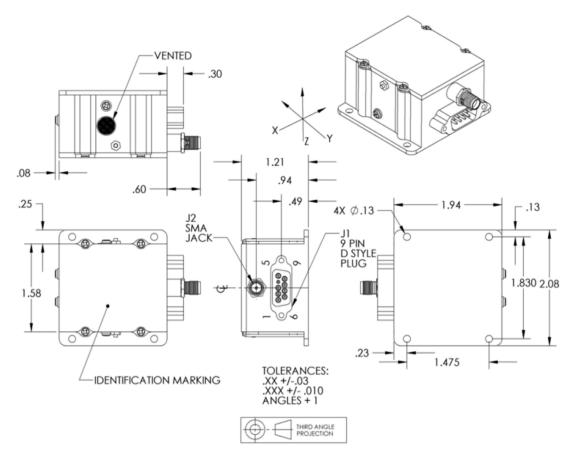
....

PIN NO.	FUNCTION
1	RF OUTPUT
2	N/C
3	N/C
4	GROUND/CHASSIS GROUND
5	+12 VDC TO +15 VDC
6	EFC TUNING VOLTAGE INPUT
7	N/C
8	+12VDC TO +15 VDC

FUNCTION

# **9600 OUTLINE DRAWING**

# PANEL-MOUNT PACKAGE STYLE



# **CONNECTION DESCRIPTIONS**

# PANEL-MOUNT PACKAGE STYLE

PIN NO.	FUNCTION
J1-1	POWER +12 VDC TO +15 VDC
J1-2	N/C
J1-3	N/C
J1-4	GROUND/CHASSIS GROUND
J1-5	EFC TUNING VOLTAGE INPUT
J1-6	GROUND/CHASSIS GROUND
J1-7	POWER +12 VDC TO +15 VDC
J1-8	N/C
J1-9	N/C
J2-1	RF OUTPUT



Microsemi Corporate Headquarters One Enterprise, Aliso Viejo, CA 92656 USA

Within the USA: +1 (800) 713-4113 Outside the USA: +1 (949) 380-6100 Sales: +1 (949) 380-6136 Fax: +1 (949) 215-4996

E-mail: sales.support@microsemi.com

© 2015 Microsemi Corporation. All rights reserved. Microsemi and the Microsemi logo are trademarks of Microsemi Corporation. All other trademarks and service marks are the property of their respective owners.

Microsemi Corporation (MSCC) offers a comprehensive portfolio of semiconductor and system solutions for communications, defense & security, aerospace and industrial markets. Products include high-performance and radiation-hardened analog mixed-signal integrated circuits, FPGAs, SoCs and ASICs; power management products; timing and synchronization devices and precise time solutions, setting the world's standard for time; voice processing devices; RF solutions; discrete components; security technologies and scalable anti-tamper products; Ethernet solutions; Power-over-Ethernet ICs and midspans; as well as custom design capabilities and services. Microsemi is headquartered in Aliso Viejo, Calif., and has approximately 3,600 employees globally. Learn more at www.microsemi.com.

Microsemi makes no warranty, representation, or guarantee regarding the information contained herein or the suitability of its products and services for any particular purpose, nor does Microsemi assume any liability whatsoever arising out of the application or use of any product or circuit. The products sold hereunder and any other products sold by Microsemi have been subject to limited testing and should not be used in conjunction with mission-critical equipment or applications. Any performance specifications are believed to be reliable but are not verified, and Buyer must conduct and complete all performance and other testing of the products, alone and together with, or installed in, any end-products. Buyer shall not rely on any data and performance specifications or parameters provided by Microsemi. It is the Buyer's responsibility to independently determine suitability of any products and to test and verify the same. The information provided by Microsemi hereunder is provided "as is, where is" and with all faults, and the entire risk associated with such information is entirely with the Buyer. Microsemi does not grant, explicitly or implicitly, to any party any patent rights, licenses, or any other IP rights, whether with regard to such information itself or anything described by such information. Information provided in this document is proprietary to Microsemi, and Microsemi reserves the right to make any changes to the information in this document or to any products and services at any time without notice.